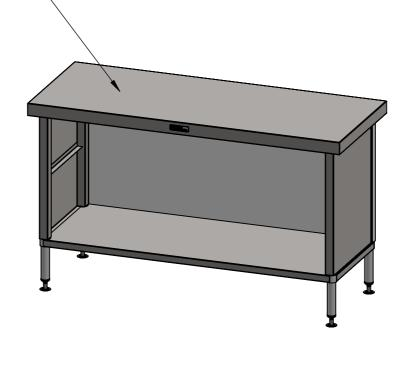

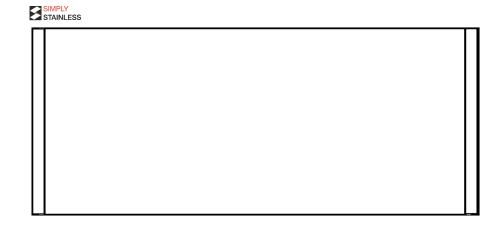
01-6-1500 (not included, iilllustration only)








<u>PLAN</u>

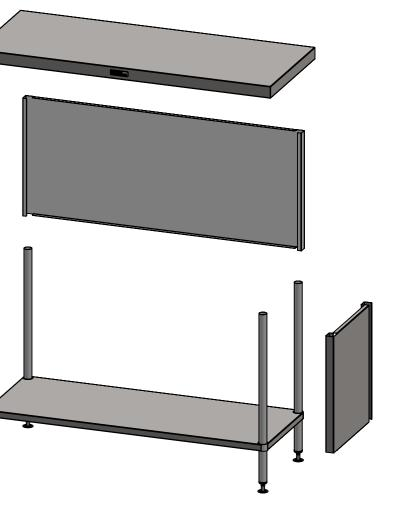




FRONT ELEVATION

SIDE ELEVATION

<u>32-CCK-6-1500</u>





CONSTRUCTION NOTES :

1. MADE FROM 1.2mm STAINLESS STEEL.

2. TO SUIT 01,02,03,05 & 06, 600 SERIES BENCHES