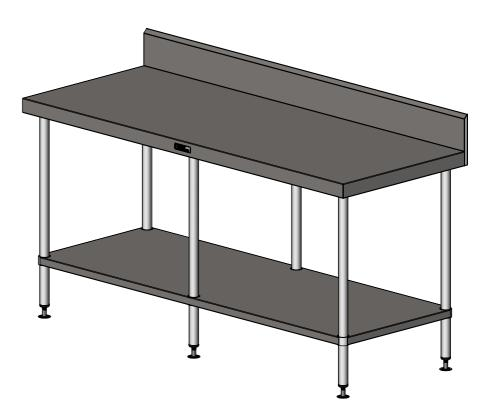
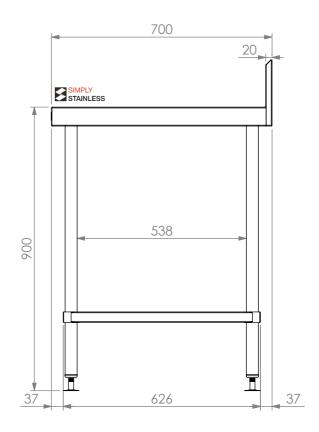



FRONT ELEVATION





SIDE ELEVATION



CONSTRUCTION NOTES:

1. TOPS MADE FROM 304 GRADE, 1.2mm STAINLESS STEEL.

SCALE: 1:12

- 2. CORE MADE FROM 3.0mm ZINC ANNEAL.
- 3. FRAME MADE FROM Ø38mm STAINLESS STEEL TUBE
- 4. UNDERSHELF MADE FROM 1.2mm STAINLESS STEEL WITH STAINLESS STEEL SUPPORTS.
- 5. FEET ARE ADJUSTABLE STAINLESS STEEL DISC SHAPED FEET.